

Eduweb

Combating Digital Exclusion Children educate digitally illiterate adults in safe and creative web

Adults Training Lessons

Online communication Create a Skype account

Co-funded by the Erasmus+ Programme of the European Union



This project has been funded with support from the European Commission. This publication reflects the views of the partners, and the Commission cannot be held responsible for any use which may be made of the information contained therein.

EduWeb: Combating Digital Exclusion - Children educate digitally illiterate adults in safe and creative web

O3A2: Educational Material

Adults Training Lessons

Created by: Theophilos Theodorou, Anastasia Ioannou (2nd Grate) General Editing: Theodora Kakouri, Computer Science teacher Aradippou Lyceum-Tasos Mitsopoulos, Cyprus

> Version 0.1 January 2018



Attribution-NonCommercial-ShareAlike

CC BY-NC-SA

The EduWeb project is funded by the European Commission via the Erasmus+ programme, Action Key 2. This publication reflects the views only of the authors and it does not represent the opinion of the European

Commission, and the European Commission is not responsible or liable for any use that may be made of the information contained therein.


Co-funded by the Erasmus+ Programme of the European Union





SKYPE

LESSON 2



Category: Online communication

Activity Description:

Create a Skype account


Aims (What are you going to learn?):

⇒ During this lesson you will learn how to create a Skype account.



Digital Competences:

 \Rightarrow Communication and collaboration.



What are you going to need?

⇒Equipment: computer (laptop or desktop)

⇒Web browsing application

(e.g. Chrome)

⇒Peripherals: Microphone, camera build-in or external)

⇒Mobile phone



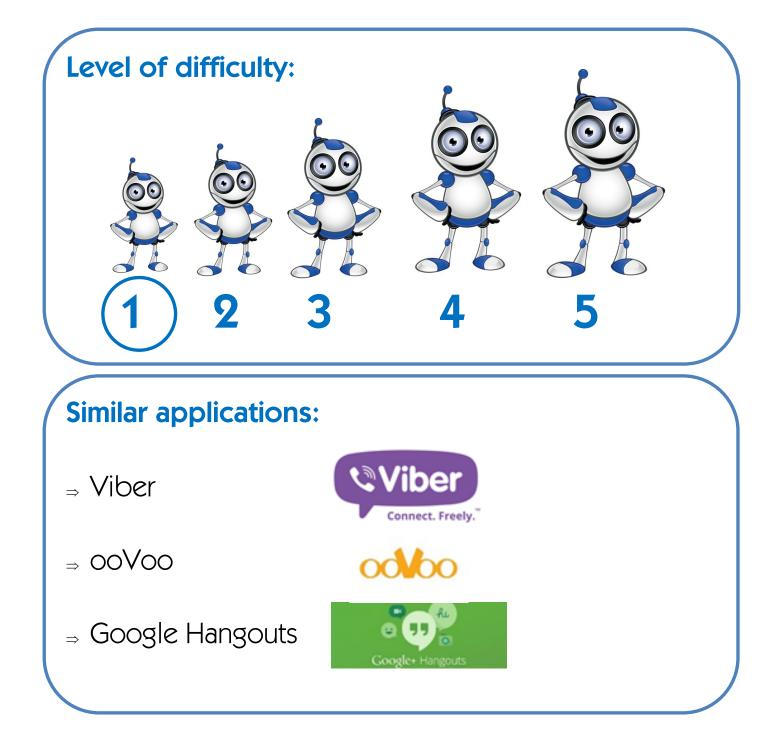
Audience: Adults with basic digital competences in using a computer and web browsing.

es C

Time needed: 10 minutes

Before we start we need to ensure that the user has:

- \Rightarrow the necessary equipment to access internet,
- ⇒ the ability to handle basic computer or "smart" device functions,
- \Rightarrow e-mail or mobile phone.




Internet Safety

Attention!

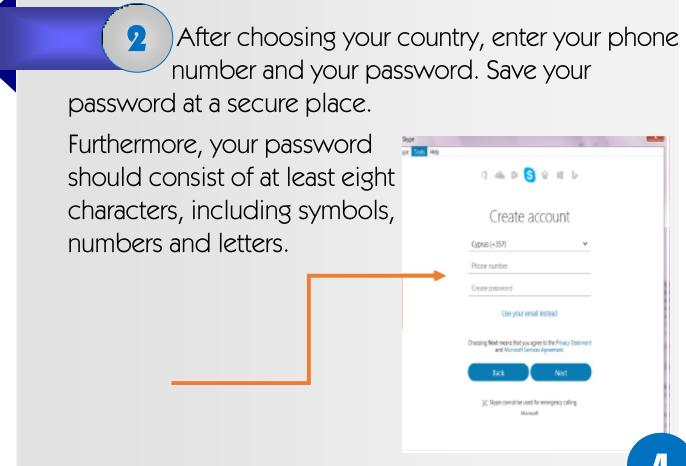
Web applications passwords must not be saved on the computer.



STEPS TO CREATE SKYPE ACCOUNT



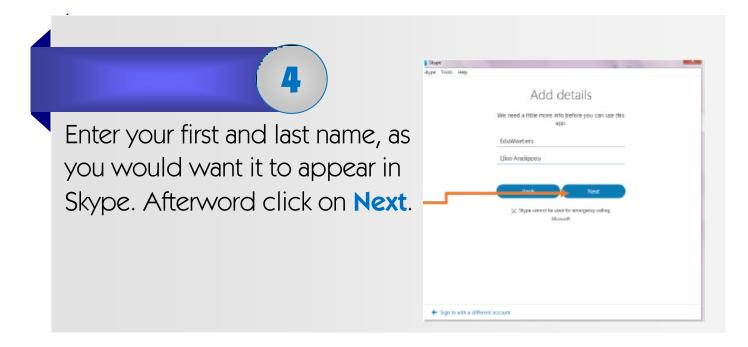
Note: Skype gives us the opportunity to create an account by using our telephone number or our e-mail address.



If you don't want to use your phone number, you can connect using your e-mail account, entering a password.

Skype Tools Help		
	1 🚓 🕫 <mark>3</mark> 🖉 🕮 D	
	Create account	
	eduweberla@gmail.com	
	Send me promotional emails from Microsoft	
	Use a phone number instead Get a new email address	
	CALLS FRAM ATTACK ACCENTS	
	Choosing Next means that you agree to the Privacy Statement and Microsoft Services Agreement.	
	Back Next	
	3 Stype cannot be used for emergency calling. Microsoft	
	PROTECTION AND A DESCRIPTION OF A DESCRI	
+ Sign in with a cliffere	nt account	

3





5

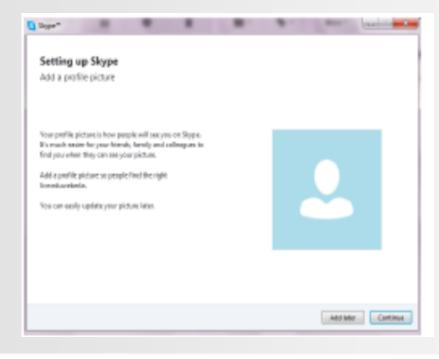
After you enter your e-mail, you will receive an access code on your email (if you have entered your mobile number you will receive a message), to create your Skype account.

Enter the code to continue with the process.

i Toshi Help		
	Enter code	
	Oldrit receive it? Please wait for a few minutes and my again. We just ment a code to eclawelse field/gmail.com	
	Enter code	
	Reck Net	
	jc_Stype cannot be used for emergency calling. Measured.	

At this point you have the option to add a photograph. It is optional. If you want to skip this step, click on **Continue**.

6

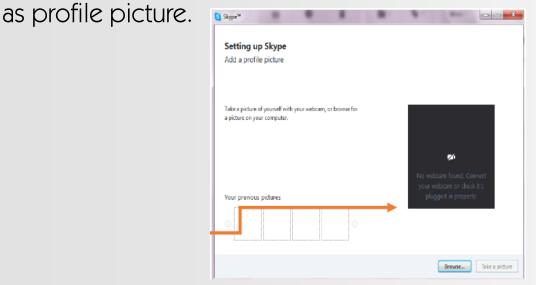




Setting up Skype		
Checkyour sound and video		
😡 Speakers - can you hear the test sound?	0	Viden - can you see yoursell?
Spenders (High Definition Justin Device)	-	
* Test sound		
🛔 Microphane - can year voice be heart?	0	
	-	5 ¹⁴
A can't detect your sound card		No webcam found. Connect your webca
		check it's plugged in properly.



You also have the ability to take a picture of yourself to use



At this point you have created your own account and you can now use Skype!!!

Safe use of Skype

- \Rightarrow Never give your password to anyone.
- ⇒ Save your password at a secure place
- \Rightarrow Never accept friend request from strangers.
- ⇒ Never download files you don't know where they come from.
- ⇒ Attention! There is the possibility that your camera is on even when you are not using Skype. Therefor you are advised to cover it, when you are not using it for video-call.

LESSON ASSESSMENT

AIMS	YES	NO
I have created an account .		
Am I able to control the microphone?		
Am I able to control the speakers?		
Do I know how to upload a picture, if I wish to?		